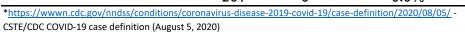


Guam COVID-19 Situation Report - 201 March 12, 2020 — February 26, 2021

COVID-19 Case Count[®] Past 7 days % Increase Total COVID-19 Cases 7,734 0.2% 19 Confirmed cases 7,525 19 0.3% Probable cases 209 0 0.0%

COVID-19 Cases
Primary Reported Residence

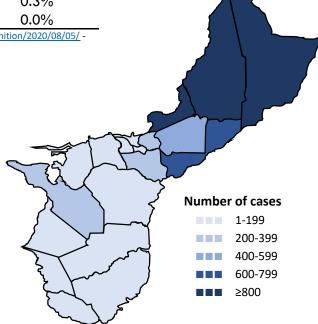


Summary

As of February 26, 2021, there have been 7,734 cases of COVID-19 reported on Guam. Nineteen (19) new cases of COVID-19 were reported to DPHSS from February 19 - February 25: 19 confirmed cases. No COVID-19 case was reported deceased since the last situation report, 130 deaths total.

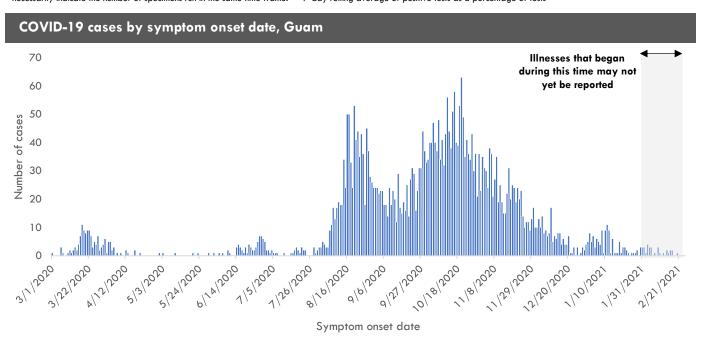
Confirmed cases - past 7 days: 19 cases tested positive by molecular testing - eight at GPHL, four at DoD, three at GMHA two at DLS, one at GRMC, and one at AMC.

Three (3) cases were identified through contact tracing. Six cases reported recent travel—Five from the US and one from Japan—and were identified in quarantine. Thirty-six (36) cases were reported released from isolation.



COVID-19 Testing on Guam**	Total	Tests reported past 7 days	% pos. past 7 days***
COVID-19 Tests	126,855	2,951	1.0%
Molecular Tests	11 <i>7,</i> 392	2,894	1.0%
Antigen Tests	9,111	54	0.0%
Serology Tests	352	3	33.3%

^{**}See COVID-19 Testing Breakdown for all testing definitions. New tests reported reflects the number of tests reported to DPHSS since the previous report and does not necessarily indicate the number of specimens run in the same time frame. ***7-day rolling average of positive tests as a percentage of tests

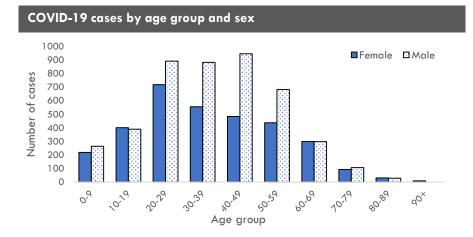




Guam COVID-19 Situation Report - 201 March 12, 2020 — February 26, 2021

Case Breakdown					
Status	Sex			Current isolation location	
COVID-19 deaths	130	Female	3,244	Hospital	4
Cases in active isolation†	40	Male	4,490	Home	22
Cases not in isolation§	7,564	Age Group		Isolation facility	5
Civilian	7,342	0-9	482	Military	9
Military service member	392	10-19	<i>7</i> 91	Epi-Link to COVID-19	case**
Travel History ¹¹	443	20-29	1,609	Household contact	2,087
US	388	30-39	1 , 437	Workplace contact	1,311
Dubai	2	40-49	1,430	Community contact	1,068
Japan	6	50-59	1,119	Healthcare contact	86
Mexico	3	60-69	597	Residence	
Philippines	42	70-79	199	North	4,313
Singapore	1	80-89	58	Central	2,050
ldentified in quarantine	402	90+	12	South	952
Note: Data for recent cases are preliminary and are updated based on findings from case Homeless				4	

Note: Data for recent cases are preliminary and are updated based on findings from case investigations. Residence unknown for 273 cases.



[†] Cases that test positive for COVID-19 through follow-up molecular testing return to active isolation.

Non-resident

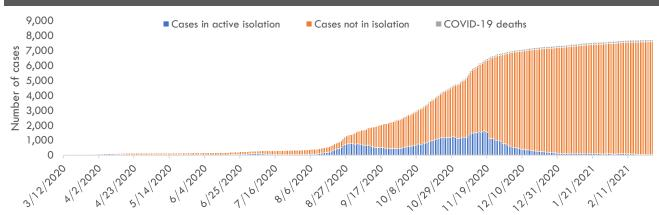
102

§ Cases not in isolation indicates the number of COVID-19 cases that are no longer in active isolation based on criteria outlined on page 4. Generally, the criteria assess time since COVID-19 symptom resolution and the date of their most recent positive diagnostic test to qualify for release from isolation.

¶ In the 14 days before symptom onset. Some cases traveled to more than one country.

** Some cases have more than one link to other COVID-19 cases.

Number of cases in active isolation, cases not in isolation, and COVID-19 deaths, Guam





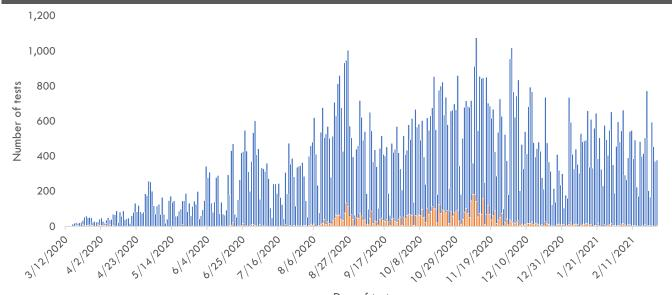
Guam COVID-19 Situation Report - 201 March 12, 2020 - February 26, 2021

COVID-19 TESTING BREAKDOWN

MOLECULAR ELCEC		TOTAL DOCUMENTS	NEW TESTS	NEW DOCITIVES
MOLECULAR TESTS	TOTAL	TOTAL POSITIVES*	NEW 1E212	NEW POSITIVES
Guam Public Health Laboratory	<i>57,</i> 724	4,261	998	8
Department of Defense	1 <i>7,</i> 652	691	940	4
Diagnostic Laboratory Services	14,427	1,031	235	2
Guam Memorial Hospital Authority	10,528	471	306	3
Guam Regional Medical City	8 , 791	392	214	1
Private Clinics**	8,253	602	201	1
Guam National Guard Laboratory	1 <i>7</i>	0	0	0
ANTIGEN TESTS	TOTAL	TOTAL POSITIVES	NEW TESTS	NEW POSITIVES
Guam Public Health Laboratory	6,121	99	0	0
Private Clinics***	2,990	149	54	0
SEROLOGY TESTS	TOTAL	TOTAL POSITIVES	NEW TESTS	NEW POSITIVES
Diagnostic Laboratory Services	329	22	3	1
Department of Defense	23	2	0	0

Total tests is defined as the number of specimens with conclusive results. New tests reported today is defined as the total tests reported to DPHSS since the last Situation Report. Percent positive is defined as number of positive specimens, out of all specimens tested. Total positives is defined as the number of positive specimens *Five additional confirmed cases tested positive through molecular testing at an out-of-state laboratory.

COVID-19 testing by day of test, Guam



Day of test

■ Positive ■ Negative				
CONTACT INVESTIGATIONS	TOTAL	PAST 7 DAYS		
Contacts identified by DPHSS	12,907	11		
Contacts notified by DPHSS	6,982	7		
Contacts tested by DPHSS	4,548	12		
Cases identified through contact tracing	2,941	3		

Note: Data for recent cases are preliminary and are updated based on findings from case investigations.

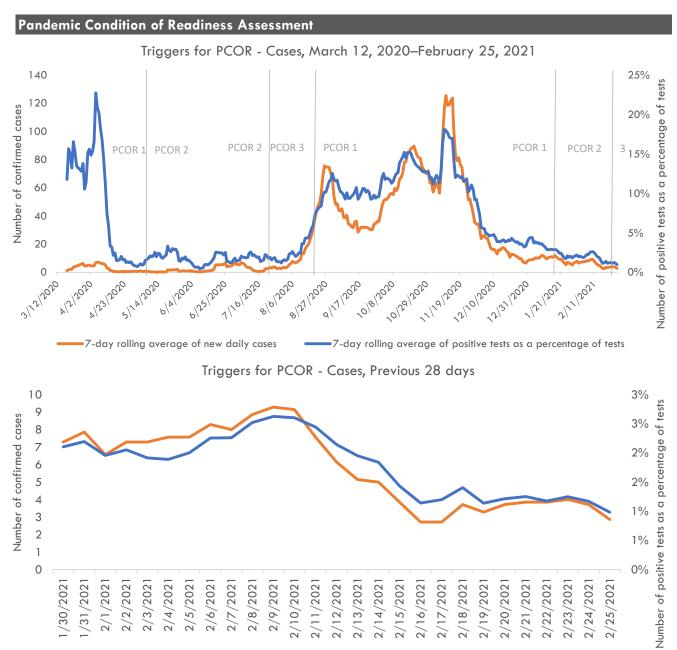
Source: Epidemiology and Laboratory Capacity Program and Office of Epidemiology and Research, Guam Department of Public Health and Social Services Compiled by the Guam DPHSS COVID-19 Response Surveillance Team

^{**}Clinics included: American Medical Center, Guam Medical Care, Guam Radiology Consultants, Dr. Sheih's Clinic, US Marshalls Service, One Love Pediatrics, and Off-Island Clinics.

^{***}Clinics included: American Medical Center, Central Medical Clinic, ExpressCare, IHP Medical Group, Evergreen Health Center, Cancer Center of Guam, Department of Corrections, Health Services of the Pacific, Tumon Medical Office, and Guam Medical Care,



Guam COVID-19 Situation Report - 201 March 12, 2020 — February 26, 2021



† Criteria for release from isolation

For persons with mild to moderate illness who are not severely immunocompromised:

7-day rolling average of new daily cases

For persons having symptoms: At least 3 days have passed since recovery defined as resolution of fever without the use of fever-reducing medications and improvement in respiratory symptoms (e.g., cough, shortness of breath) and any other symptoms attributed to COVID-19 AND at least 10 days have passed since symptoms first appeared—or since recurrent symptoms appeared—AND at least 10 days have passed since the date of their first (or most recent) positive COVID-19 diagnostic test.

7-day rolling average of positive tests as a percentage of tests

For persons without symptoms: At least 10 days have passed since the date of their first (or most recent) positive COVID-19 diagnostic test assuming they have not subsequently developed symptoms since their positive test.

For persons with severe to critical illness or who are severely immunocompromised:

For persons having symptoms: At least 10 days have passed since symptoms first appeared, up to 20 days.

For persons without symptoms: At least 10 days have passed since the date of their first positive COVID-19 diagnostic test, up to 20 days.

Source: Epidemiology and Laboratory Capacity Program and Office of Epidemiology and Research, Guam Department of Public Health and Social Services Compiled by the Guam DPHSS COVID-19 Response Surveillance Team